

Edith C. Baker School

K-8 Family Survey Spring 2018





Summary

Topic Description	Results	Comparison	
Communications	62% • 12 since last survey	57 %	K - 8 Brookline Public Schools
District Climate	65% -1 since last survey	60% 60%	K - 8 Brookline Public Schools
Family Engagement	41% 3 since last survey	44 % 44 %	K - 8 Brookline Public Schools
School Climate	74% 1 since last survey	71% 71%	K - 8 Brookline Public Schools
School Fit	69% ▼3 since last survey	66% 66%	K - 8 Brookline Public Schools
School Safety	64% ▼4 since last survey	57%	K - 8 Brookline Public Schools

219 responses



Communications

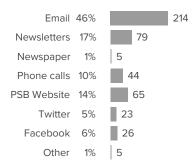
Your average Change since last survey 219 responses

K - 8 Grouping average:

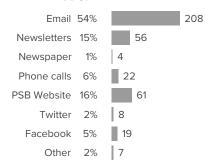
District average: **57%** Brookline Public Schools

How did people respond?

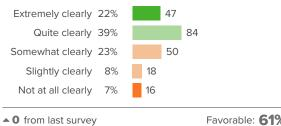
Q.1: What is the best way for the school/district to stay in communication with you? (check all that apply)



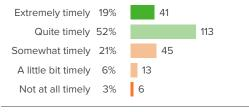
Q.2: Of the following, which source do you use the most to get information about the school/district? (check all that apply)



Q.3: How clearly do this school's leaders identify their goals for the school?



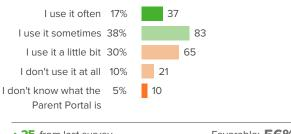
Q.4: How timely is the feedback that teachers at this school provide to students about their learning?



Favorable: 71% ▲ 2 from last survey



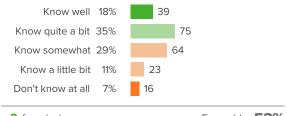
Q.5: To what extent do you use the Parent Portal to access information about your child's academic progress?



▲ 25 from last survey

Favorable: 56%

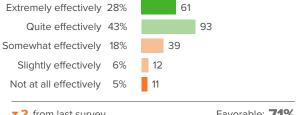
Q.6: To what extent do you know how your child is doing in school before you receive his or her report card or progress report?



▲ 2 from last survey

Favorable: 53%

Q.7: How effectively do this school's leaders communicate important information to families?



2 from last survey

Favorable: 71%



District Climate

Your average Change

65%

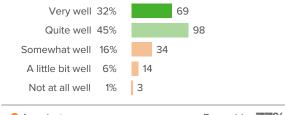
1 since last survey

K - 8 Grouping average: **60%** K - 8

District average: **60%** Brookline Public Schools

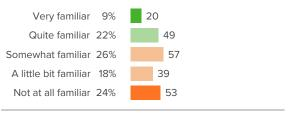
How did people respond?

Q.1: How well do district leaders communicate important information to parents/guardians?



▼3 from last survey Favorable: 77%

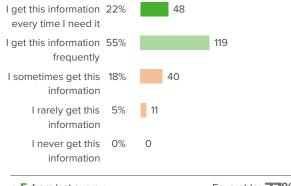
Q.2: How familiar are you with the Public School of Brookline's four district-wide goals?



▲ 3 from last survey

Favorable: 32%

Q.3: How consistently are you able to get information about district events or news when you need it?



▲ 5 from last survey

Favorable: **77%**

Q.4: How successful are district leaders in supporting schools to provide high quality education to students?



3 from last survey

Favorable: 73%



Family Engagement

Your average Change

219 responses

▲ 3
since last survey

K - 8 Grouping average: 44

14% K-

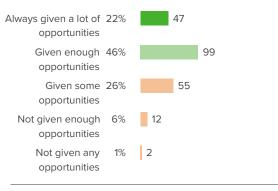
District average: 44

44% Brookli

Brookline Public Schools

How did people respond?

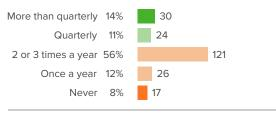
Q.1: To what extent are parents/guardians given opportunities to be meaningfully involved at this school?



▲1 from last survey

Favorable: **68%**

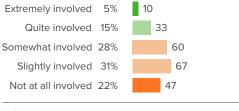
Q.2: How often do you meet in person with teachers at your child's school?



▲ 14 from last survey

Favorable: 25%

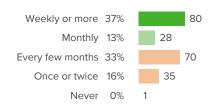
Q.3: How involved have you been with parent groups at this school?



▼1 from last survey

Favorable: 20%

Q.4: In the past year, how often have you visited your child's school?



▼1 from last survey

Favorable: 50%



School Climate

Your average Change
74%

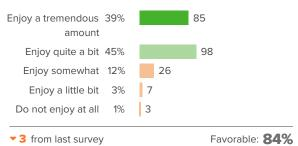
219 responses since last survey

K - 8 Grouping average: **71%** K - 8

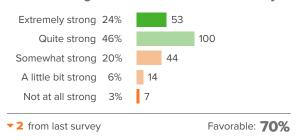
District average: 71% Brookline Public Schools

How did people respond?

Q.1: To what extent do you think that students enjoy going to this school?

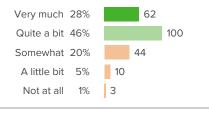


Q.2: How strong is this school's sense of community?



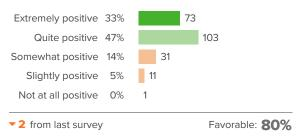
Q.3: To what extent is your child engaged in

appropriately challenging levels of academics at this school?

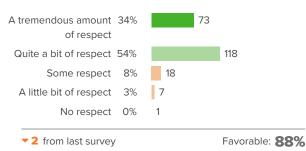


▲ 9 from last survey Favorable: **74%**

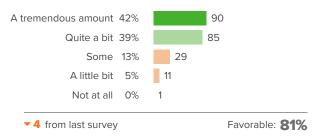
Q.4: How positive is the culture of this school?



Q.5: How respectful are the relationships between staff and students at this school?

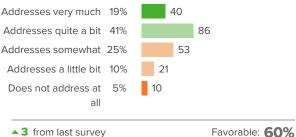


Q.6: How much does this school value the diversity of students' backgrounds?



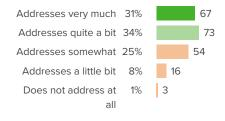


Q.7: To what extent does this school address matters related to students' socioeconomic status?



▲3 from last survey

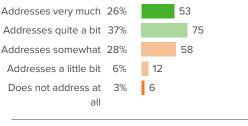
Q.8: To what extent does this school address matters related to students' race/ethnicity?



▲ 0 from last survey

Favorable: 66%

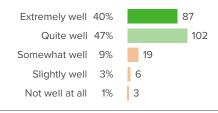
Q.9: To what extent does this school address matters related to students' disabilities?



▼ 9 from last survey

Favorable: 63%

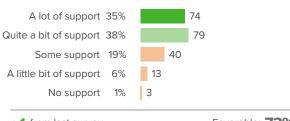
Q.10: How well do teachers and administrators at this school create a school environment that helps students learn?



▲1 from last survey

Favorable: 87%

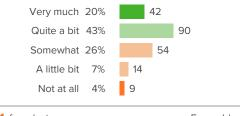
Q.11: When struggling with academics at school, to what extent does your child receive the support needed to be successful?



▲1 from last survey

Favorable: 73%

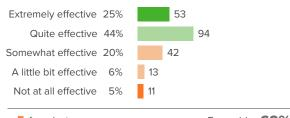
Q.12: How well does homework at this school support learning in the classroom?



▼1 from last survey

Favorable: 63%

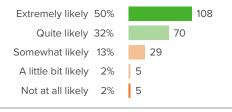
Q.13: How effective is this school's leader in promoting the learning and growth of all students?



▼ 5 from last survey

Favorable: 69%

Q.14: If a friend were looking for a school to send their children to, how likely would you be to recommend this school to them?



▼ 3 from last survey

Favorable: 82%



School Fit

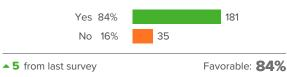
Your average Change 69% since last survey 219 responses

K - 8 Grouping average: **66%** K-8

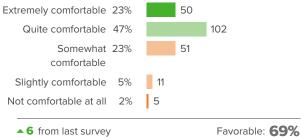
> District average: **66%** Brookline Public Schools

How did people respond?

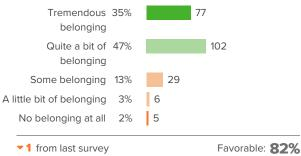
Q.1: Does your child have a close relationship with at least one adult at this school?



Q.2: How comfortable is your child in asking for help from adults at this school?



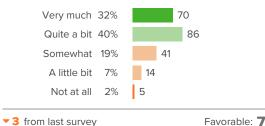
Q.3: To what extent does your child feel a sense of belonging at this school?



Q.4: Given your child's cultural background, how good a fit is this school?

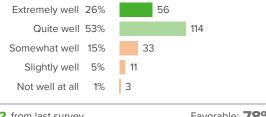


Q.5: To what extent have teachers at this school helped your child to develop effective work and study habits?



Favorable: 72%

Q.6: How well do you feel this school is preparing your child for the next academic year?

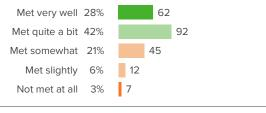


▲ 2 from last survey

Favorable: 78%



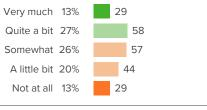
Q.7: To what extent are your child's individual learning needs met at this school?



▼1 from last survey

Favorable: 71%

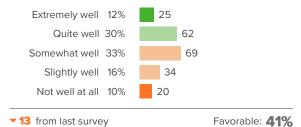
Q.8: To what extent does your child participate in extracurricular activities at this school?



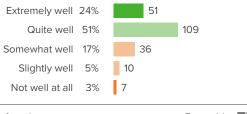
▼ 11 from last survey

Favorable: 40%

Q.9: How well do the extracurricular activities offered at this school match your child's interests?



Q.10: How well does the overall approach to discipline at this school work for your child?



▼5 from last survey

Favorable: 75%



School Safety

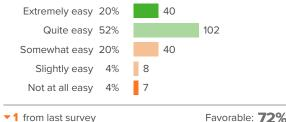
Your average Change 64% since last survey 219 responses

K - 8 Grouping average:

57% Brookline Public Schools District average:

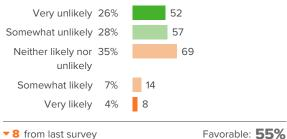
How did people respond?

Q.1: If a student is bullied at this school, how easy is it for a child to get help from an adult?



Favorable: 72%

Q.2: How likely is it that someone from this school will bully your child online?



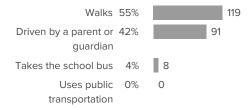
▼8 from last survey



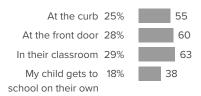
School arrival

How did people respond?

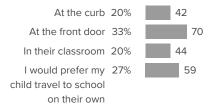
Q.1: How does your child typically get to school?



Q.2: When you/a guardian brings your child to school, where do you typically drop your child off?



Q.3: How would you prefer your child be dropped off at school?







Other questions

How did people respond?	·	

Q.1: Please select the grade level(s) that your child(ren) is/are in at this school this year.

